# **PIGGING** PRODUCTS

**Production Optimization & Corrosion Mitigation** 





## **SPECIFICATIONS**



Spec. 6D - 0225 Edmonton, AB, Canada

#### We are committed to product safety and quality. Argus Pig Ball Valves conform to the following standards:

#### API

SPEC. 6D1

SPEC. 6FA<sup>2</sup>

STD, 607<sup>2</sup>

STD. 598

SPEC. Q1

#### ASME

B1.20.1

B16.5

B16.34

#### ISO

ISO 9001

ISO 15156 ISO 10497<sup>2</sup>

NACE

#### CSA

#### **CRN**

#### AMERICAN PETROLEUM INSTITUTE

Specification for Pipeline Valves

Fire Test for Valves

Fire Test for Quarter-turn Valves and Valves Equipped with Nonmetallic Seats

Valve Inspection and Testing

Specification for Quality Programs for the Petroleum and Natural Gas Industry

#### AMERICAN SOCIETY OF MECHANICAL ENGINEERS

Pipe Threads, General Purpose

Pipe Flanges and Flange Fittings

Face-to-Face and End-to-End Dimensions of Valves

Valves - Flanged, Threaded, and Welding End

**Process Piping** 

#### INTERNATIONAL ORGANIZATION FOR STANDARDIZATION

Quality Management System

Materials for Use in H2S Containing Environments in Oil and Gas Production

Testing of Valves - Fire Type Testing

#### NATIONAL ASSOCIATION OF CORROSION ENGINEERS

Materials for Use in H2S Containing Environments in Oil and Gas Production

#### **CANADIAN STANDARDS ASSOCIATION**

Steel Flanges

Steel Valves

Oil and Gas Pipeline Systems

#### **CANADIAN REGISTRATION NUMBERS**


0C02161.2 2" - 6" Pig Valves 0C12579.2 6" - 20" Pig Valves

<sup>&</sup>lt;sup>1</sup> Pig Ball Valves with a "Left to Right" flow direction are marked with the API 6D Monogram as they are in full compliance with API 6D 25th Edition. Pig Ball Valves with a "Right to Left" flow direction are not marked with the API Monogram; although they meet the design requirements of API 6D 25th Edition, their closing direction is required to be counter-clockwise which does not meet the clockwise to close requirement specified in API 6D.

<sup>&</sup>lt;sup>2</sup> Certification available for 6" 900 & 1500 ASME Class, 8"-12" 150-1500 ASME Class, 14" & Larger 150-600 ASME Class.

## **PIG BALL VALVES**

Designed to achieve optimal flow line and pipeline performance, the Argus Pigging Ball Valve offers unsurpassed quality and reliability.



#### **BENEFITS**

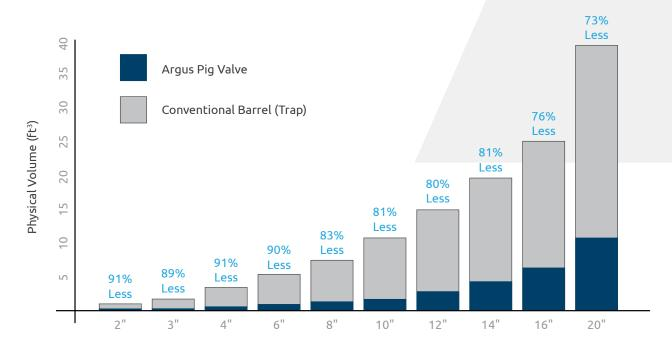
- Optimize production and mitigate corrosion through effective liquids sweeping and debris removal.
- Reduce emissions by up to 91% compared to traditional launching method.
- Significantly smaller footprint reduces the space required for pigging facilities.
- Reduced requirement for infrastructure decreases field construction time.
- Functionally simple design minimizes training and maintenance costs.

- Double block and bleed construction facilitates use as a traditional block valve, thus reducing the number of valves required in the pigging facility.
- Built in features enhance safety for operations personnel.
- Adaptable to batch, corrosion inhibition programs.
- Meets NACE MR01-75.

### **REDUCE EMISSIONS BY UP TO 91%**

#### **Emissions Comparison**

Argus Pig Valve vs. Conventional Barrel (Trap)



## SIGNIFICANT SPACE AND COST SAVINGS



In addition to reduced emissions, the small footprint of the Argus Pig Valve minimizes environmental impact. Compared to conventional barrel-style launching and receiving traps, Argus Pig Valves are operationally more efficient and require less space, ultimately decreasing infrastructure costs.

## **SAFETY FEATURES**6" 600 ASME AND BELOW



#### Pig Entry Cap Orientation (Also See Opposite Page)

Vertical orientation of all Argus Pig Valve entry caps eliminates the threat of horizontal pressurized openings.

#### **Pressure Alert Port**

Will visually and audibly warn the operator that pressurized media is still present before the entry cap is fully opened.

#### **Non-Impact Wrench and Entry Cap**

Eliminates hammering on the entry cap and the associated material failure and sparking hazards.

#### Flow Direction and Valve Type Labels

High visibility stenciling minimizes potential confusion or misapplication during installation.

#### Optional Interlock System (Not Shown)


Provides an enhanced level of safety by ensuring operators can only follow the safest process for operation.

## **TRIM MATERIALS**

STANDARD TRIM MATERIALS FOR 6" 600 ASME & BELOW								
Body	ASTM A350-LF2, Class 1							
End Connections	ASTM A350-LF2, Class 1							
Ball	ASTM A350-LF2 c/w 0.001" High-Phosphorus ENC							
Entry Cap	ASTM A350-LF2, Class 1							
Trunnion	ASTM A350-LF2 c/w 0.001" ENC							
Seat Springs	Inconel X-750							
Seat Support	AISI 1026 c/w 0.001" ENC (2") ASTM A350-LF2 c/w 0.001" ENC (3", 4", & 6" 150-600 ASME)							
Seat Insert	Devlon 'V'							
Primary Seals	Highly Saturated Nitrile (HSN), Carboxylated Nitrile (XNBR)							
Bolting - Pressure Containing	ASTM A320 L7M/ASTM A194 L7M							

Note: Alternative trim materials available upon request.

## **DIMENSIONS** 6" 600 ASME & BELOW



	PIG VALVE		A (FACE TO FACE LENGTH) <sup>1</sup>			В		С		D		VALVE BORE		BALL CORE		ENTRY PLUG		APPROX.	
PIG VALVE		RF		RTJ			•					VALVE BURE		ID		BORE		WT.	
Size	ASME	in	mm	in	mm	in	mm	in	mm	in	mm	in	mm	in	mm	in	mm	lbs	kg
	150¹	11.50	292	11.88	302	5.62	143	4.00	102	7.62	194	2.06	52	2.50	64	2.56	65	135	61
2"	300 / 600 <sup>1</sup>	14.25	362	14.62	371	5.62	143	4.00	102	7.62	194	2.06	52	2.50	64	2.56	65	145	66
	900	14.50	368	14.62	371	5.62	143	4.00	102	7.62	194	2.06	52	2.50	64	2.56	65	175	79
	150¹	12.75	324	13.12	333	6.38	162	4.75	121	8.38	213	3.13	80	3.56	90	3.59	91	190	86
3"	300¹ / 600	14.00	356	14.12	359	6.38	162	4.75	121	8.38	213	3.13	80	3.56	90	3.59	91	210	95
	900	15.00	381	15.12	384	6.38	162	4.75	121	8.38	213	3.13	80	3.56	90	3.59	91	230	104
	150¹	15.50	394	16.00	406	7.34	186	5.35	136	10.03	255	4.13	105	4.56	116	4.59	117	310	141
	300¹	16.00	406	16.50	419	7.34	186	5.35	136	10.03	255	4.13	105	4.56	116	4.59	117	325	147
4"	600	17.00	432	17.12	435	7.34	186	5.35	136	10.03	255	4.13	105	4.56	116	4.59	117	350	159
	900	18.00	457	18.12	460	7.34	186	5.35	136	10.03	255	4.13	105	4.56	116	4.59	117	370	168
	1500²	21.50	546	21.62	549	7.50	191	6.25	159	15.38	391	4.00	102	4.75	121	4.97	126	600	272
	150¹	18.00	457	18.38	467	9.50	241	7.12	181	12.12	308	6.13	156	6.75	172	6.72	171	580	263
6"	300¹	18.88	480	19.38	492	9.50	241	7.12	181	12.12	308	6.13	156	6.75	172	6.72	171	620	281
	600	22.00	559	22.12	562	9.50	241	7.12	181	12.12	308	6.13	156	6.75	172	6.72	171	700	317

<sup>&</sup>lt;sup>1</sup> Face to Face Length does not meet API Spec. '6D', ASME 'B16.10', or CSA Z245.15.

Note: Design specifications subject to change without prior notice.


<sup>&</sup>lt;sup>2</sup> Supplied with Gear Operator.

## **PIG VALVE ORIENTATION**

Orientation 1
Flow Direction: Left to Right







**Orientation 2**Flow Direction: Right to Left









## **OPERATIONAL SEQUENCE**

## 6" 600 ASME & BELOW


#### Launching



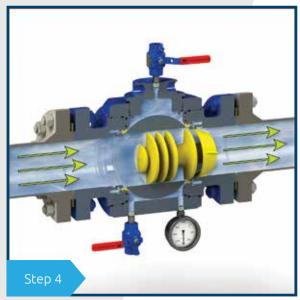
In the **closed** position, vent and/or drain the Argus Pig Valve body cavity. The pressure gauge will drop to zero.



Remove the entry cap (with the non-impact wrench) and insert a pig.




With the entry cap replaced and fully tightened (with the non-impact wrench), close all vent and/ or drain valves.




Now in the **open** position, pipeline flow and pressure moves the pig downstream.

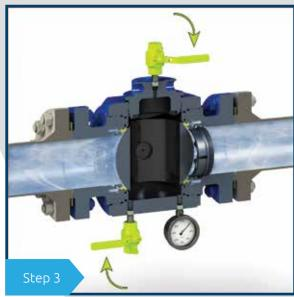
### Receiving



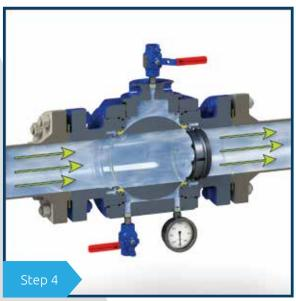
After receiving a pig, and with the Argus Pig Valve in the **closed** position, vent and/or drain the body cavity. The pressure will drop to zero.



Remove the entry cap (with the non-impact wrench) and remove the pig.





With the entry cap replaced and fully tightened (with the non-impact wrench), close all vent and/ or drain valves.



Now in the **open** position, pipeline media flows through the Argus Pig Valve.

## **DIMENSIONS** 6" 900 ASME & ABOVE





PIG VALVE		A (FACE TO FACE LENGTH) <sup>1</sup>				В		С		D		E		VALVE BORE		BALL CORE		ENTRY PLUG		APPROX.	
PIC	JVALVE	RF RT.		RTJ						,	_		VALVE	VALVE BOKE		D	BORE		W	/Т.	
Size	ASME	in	mm	in	mm	in	mm	in	mm	in	mm	in	mm	in	mm	in	mm	in	mm	lbs	kg
6"	900¹	29.00	737	29.12	740	22.38	568	8.79	223	29.97	761	24.65	626	6.00	152	6.63	168	6.75	171	1460	662
ь	1500¹	35.00	889	35.25	895	25.11	638	11.11	282	32.71	831	26.72	679	6.00	152	6.63	168	6.75	171	2600	1179
	150¹	28.50	724	*	*	23.37	594	10.67	271	32.70	831	26.72	679	8.00	203	9.00	229	8.75	222	1937	878
	300¹	28.50	724	29.00	737	23.37	594	10.67	271	32.70	831	26.72	679	8.00	203	9.00	229	8.75	222	2075	941
8"	600¹	31.20	792	31.32	796	23.37	594	10.67	271	32.70	831	26.72	679	8.00	203	9.00	229	8.75	222	2225	1009
	900¹	35.00	889	35.12	892	24.65	626	11.24	285	33.34	847	31.72	806	8.00	203	8.88	226	8.75	222	2785	1263
	1500¹	42.00	1067	42.38	1076	31.51	800	12.74	324	35.61	904	32.33	821	8.00	203	8.88	226	8.75	222	4150	1882
	150¹	35.36	898	35.86	911	26.09	663	12.00	305	34.56	878	32.33	821	10.00	254	11.00	279	10.75	273	2985	1354
40"	300¹	35.36	898	35.86	911	26.09	663	12.00	305	34.56	878	32.33	821	10.00	254	11.00	279	10.75	273	3225	1463
10"	600¹	37.12	943	37.25	946	26.09	663	12.00	305	34.56	878	32.33	821	10.00	254	11.00	279	10.75	273	3400	1542
	9001/15001											*									
	150¹	40.75	1035	41.25	1048	29.15	740	14.17	360	38.88	988	32.33	821	12.00	305	13.00	330	12.75	324	4593	2083
	300¹	40.75	1035	41.25	1048	29.15	740	14.17	360	38.88	988	36.67	931	12.00	305	13.00	330	12.75	324	5120	2322
12"	600¹	42.06	1068	42.19	1071	29.15	740	14.17	360	38.88	988	36.67	931	12.00	305	13.00	330	12.75	324	5300	2404
	900¹	47.00	1194	47.12	1197	32.15	817	15.38	391	37.67	957	32.33	821	12.00	305	13.00	330	12.75	324	6340	2875
	1500¹											*									
14"	600¹	45.00	1143	45.12	1146	49.00	1245	16.31	414	44.84	1139	36.70	932	13.25	337	14.25	362	14.25	362	7062	3203
	150¹	47.62	1210	*	*	48.51	1232	17.12	435	41.57	1056	36.67	931	15.25	387	16.25	413	16.25	413	7598	3446
16"	300¹	54.00	1372	54.50	1384	48.51	1232	17.12	435	41.57	1056	36.67	931	15.25	387	16.25	413	16.25	413	8860	4018
10	600¹	54.00	1372	54.12	1375	48.51	1232	17.12	435	41.57	1056	36.67	931	15.25	387	16.25	413	16.25	413	9035	4098
	9001/15001											*									
18"	150¹	48.50	1232	*	*	48.28	1226	17.78	452	45.14	1147	36.69	932	17.25	438	18.25	464	18.25	434	6887	3123
20"	150¹	49.38	1254	*	*	50.15	1274	19.43	494	47.63	1210	36.69	932	19.25	489	20.25	514	20.25	514	7525	3413

<sup>&</sup>lt;sup>1</sup> Face to Face Length does not meet API Spec. '6D', ASME 'B16.10', or CSA Z245.15. \* Contact Argus for dimensional details.

Note: Design specifications subject to change without prior notice.

## **SAFETY FEATURES** 6" 900 ASME & ABOVE

1	Pressure Alert Valve  Must be opened before the entry cap will fully open and can audibly warn the operator of existing pressure.		
2	Pressure Alert Groove  Safety redundancy in the unlikely event the pressure alert valve malfunctions that will also audibly warn the operator.	Ī	
3	Non-Impact Wrench and Entry Cap Eliminates hammering on the entry cap and the associated material failure and sparking hazards.		6 2
4	<b>Equalization Valve Safety Pin</b> Prevents accidental operation of the pressure equalization valve during operation.	5	4 1 5
5	<b>Lifting Lugs</b> Allows for safe handling of the Argus Pig Valve during installation and repair.	7 7 PRO	
6	Entry Cap Alignment Arrows  High visibility painted arrows and tactile drive pins line up when the entry cap is closed and properly tightened.	8	Entry Cap Orientation for Media Spillage  Vertical orientation of all Argus Pig Valve entry caps eliminates the threat of horizontal pressurized openings.
7	Flow Direction and Valve Type Labels  High visibility stenciling minimizes potential confusion or misapplication during installation.	9	Optional Interlock System (Not Shown)  Provides an enhanced level of safety by ensuring operator can only follow the safest process for operation.

## **TRIM MATERIALS**

STANDARD TRIM MATERIALS FOR 6" 900 ASME & ABOVE								
Body	ASTM A350-LF2, Class 1							
End Connections	ASTM A350-LF2, Class 1							
Ball	ASTM A350-LF2 c/w 0.001" High-Phosphorus ENC							
Entry Cap	ASTM A350-LF2, Class 1							
Trunnion Bearing Plate	ASTM A516-Gr. 70							
Seat Springs	Inconel X-750							
Seat Support	ASTM A350-LF2 c/w 0.001" ENC							
Seat Insert	Devlon 'V'							
Primary Seals	Highly Saturated Nitrile (HSN)							
Bolting - Pressure Containing	ASTM A320 L7M/ASTM A194 L7M							

## **OPERATIONAL SEQUENCE**

## 6" 900 ASME & ABOVE

#### Launching



In the **closed** position, vent and/or drain the Argus Pig Valve body cavity. The pressure gauge will drop to zero.



Remove the pressure alert valve stem to allow for opening of the entry cap.



Open the entry cap (with the nonimpact wrench) and swing to the side. Remove the pig restrictor. Insert a pig then replace the pig restrictor over top.



Fully tighten the entry cap up to the alignment arrows (with the nonimpact wrench), replace the pressure alert valve stem, and close all drain valves.



Remove the pressure equalization valve safety pin and depress the lever to equalize the cavity pressure. The pressure gauge will increase to relative downstream pressure. Replace the pin.



Now in the **open** position, pipeline flow and pressure moves the pig downstream.

#### Receiving



After receiving a pig, and with the Argus Pig Valve in the **closed** position, vent and/or drain the body cavity. The pressure gauge will drop to zero.



Remove the pressure alert valve stem to allow opening of the entry cap.



Open the entry cap (with the nonimpact wrench) and swing to the side. Remove the pig restrictor and pig. Replace the pig restrictor.



Fully tighten the entry cap up to the alignment arrows (with the nonimpact wrench), replace the pressure alert valve stem, and close all drain valves.



Remove the pressure equalization valve safety pin and depress the lever to equalize the cavity pressure. The pressure gauge will increase to relative downstream pressure. Replace the pin.



Now in the **open** position, pipeline media flows through the Argus Pig Valve.

## **ARGUS URETHANE PIGS**

#### **Cup and Disc Pigs**



 Argus offers a full range of cup and disc urethane pigs that are also compatible with steel alternative pipelines.

#### **Specialty Pigs**



- Mag Pigs supplied with rare earth magnets for non-intrusive pig signaling.
- **Filming Pigs** for batch, corrosion inhibition programs.
- Low-Flow Pigs with a two-cup design for pigging at low pressure differentials.

NOMINAL		WALL KNESS	PIG L	ENGTH	COLOR	DUROMETER		
PIG SIZE	in	mm	in	mm	COLOR	(SHORE 'A')		
					Grey	60		
					Yellow	70		
2 INCH	.154188	3.91 - 4.78	4.50	114.3	Blue	80		
					Black	90		
					Purple	60		
	.109125	2.77 - 3.18	5.75	146.0	Green	70		
	.105 .125	2.77 3.10	3.73	140.0	Red	80		
3 INCH					Orange	90		
					Grey	60		
	.156188	3.96 - 4.78	5.75	146.0	Yellow	70		
					Blue	80		
					Black	90		
					Purple Green	70		
	.109125	2.77 - 3.18	7.50	190.5	Red	80		
					Orange	90		
4 INCH					Grey	60		
			7.50		Yellow	70		
	.156188	3.96 - 4.78		190.5	Blue	80		
					Black	90		
	.109125		10.50	İ	Purple	60		
		2.77 - 3.18		266.7	Green	70		
	.103123	2.77 - 3.16	10.30	200.7	Red	80		
6 INCH					Orange	90		
					Grey	60		
	.156280	3.96 - 7.11	10.50	266.7	Yellow	70		
					Blue	80		
			14.25		Black	90		
					Grey Yellow	70		
8 INCH	.250375	6.35 - 9.53		362.0	Blue	80		
					Black	90		
					Grey	60		
	.250438		17.25		Yellow	70		
10 INCH		6.35 - 11.13		438.2	Blue	80		
					Black	90		
					Grey	60		
12 INCH	.250500	6.35 - 12.70	20.00	508.0	Yellow	70		
	1230 1300	0.55	20.00	300.0	Blue	80		
					Black	90		
					Grey	60		
14 INCH	.250500	6.35 - 12.70	22.38	568.5	Yellow Blue	70		
					Black	90		
					Grey	60		
					Yellow	70		
16 INCH	.250563	6.35 - 14.30	24.63	625.6	Blue	80		
					Black	90		
				İ	Grey	60		
10 INCH	204 (25	714 4500	27.62	704.0	Yellow	70		
18 INCH	.281625	7.14 - 15.88	27.63	701.8	Blue	80		
					Black	90		
					Grey	60		
20 INCH	.250625	6.35 - 15.88	30.63	778.0	Yellow	70		
					Blue	80		
					Black	90		


## **COMPLEX ANALYSIS**

Argus Engineering leverages finite element analysis (FEA) in the design of Argus Pig Ball Valves.

This computational method allows for a comprehensive assessment of components under load. Compared to only using traditional analysis techniques, this method of analysis also provides greater insight into how these components function as an assembly.

Our expertise in this approach offers a number of unique benefits to the customer:

- Confidence for all applications, with stringent compliance to industry standards.
- More reliable, standardized, and predictable operation characteristics.
- Optimized geometry reducing mass and cost of materials - while providing unmatched safety of the Argus Pig Ball Valve.



## **APPLICATIONS**



3" 600 ASME Bahia, Brazil



8" 600 ASME Haynesville Shale Gas, Louisiana, USA



6" 600 ASME United Arab Emirates



12" 600 ASME Eagleford Shale Gas, Texas, USA



1.888.434.9451 info@argusinnovates.com

argusinnovates.com